### Q1 What school do you currently attend?

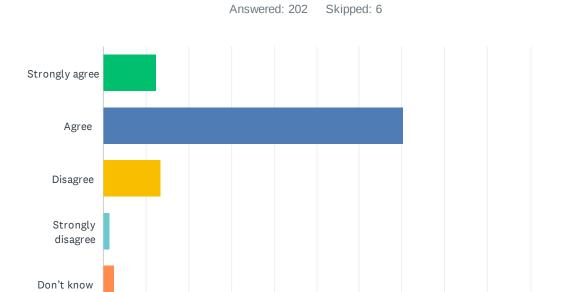
Answered: 208 Skipped: 0



#### 2023-24 EIPS Annual Feedback Survey: For Students

ANSWER CHOICES	RESPONSES	
Ardrossan Junior Senior High	100.00%	208
Bev Facey Community High	0.00%	0
Clover Bar Junior High	0.00%	0
F.R. Haythorne Junior High	0.00%	0
Fort Saskatchewan Christian	0.00%	0
Fort Saskatchewan High	0.00%	0
Fultonvale Elementary Junior High	0.00%	0
Lakeland Ridge	0.00%	0
Lamont High	0.00%	0
Next Step Fort Saskatchewan	0.00%	0
Next Step Sherwood Park	0.00%	0
Next Step Vegreville	0.00%	0
Rudolph Hennig Junior High	0.00%	0
Salisbury Composite High	0.00%	0
Sherwood Heights Junior High	0.00%	0
SouthPointe School	0.00%	0
Strathcona Christian Academy Secondary	0.00%	0
Vegreville Composite High	0.00%	0
TOTAL		208

#### Q2 At school, my individual learning needs are met.



40%

50%

60%

70%

80%

90%

100%

0%

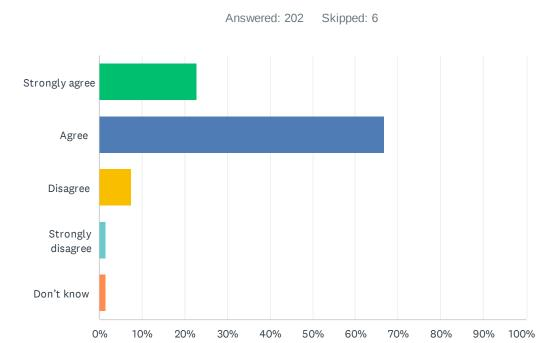
10%

20%

30%

ANSWER CHOICES	RESPONSES	
Strongly agree	12.38%	25
Agree	70.30%	142
Disagree	13.37%	27
Strongly disagree	1.49%	3
Don't know	2.48%	5
TOTAL		202

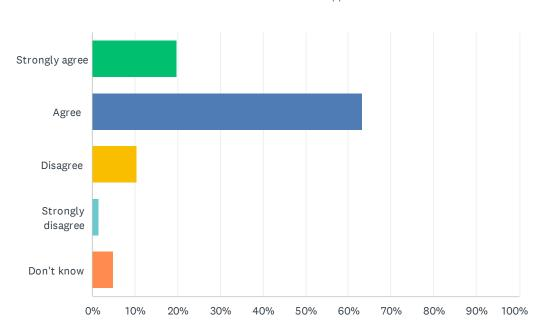
#### Q3 At school, I'm encouraged to do my best.



ANSWER CHOICES	RESPONSES	
Strongly agree	22.77%	46
Agree	66.83%	135
Disagree	7.43%	15
Strongly disagree	1.49%	3
Don't know	1.49%	3
TOTAL		202

#### Q4 I'm demonstrating growth in literacy.

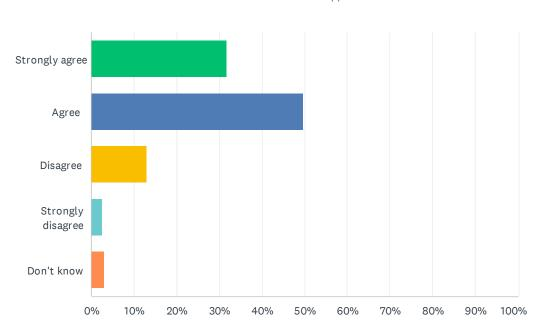




ANSWER CHOICES	RESPONSES	
Strongly agree	19.80%	40
Agree	63.37%	128
Disagree	10.40%	21
Strongly disagree	1.49%	3
Don't know	4.95%	10
TOTAL		202

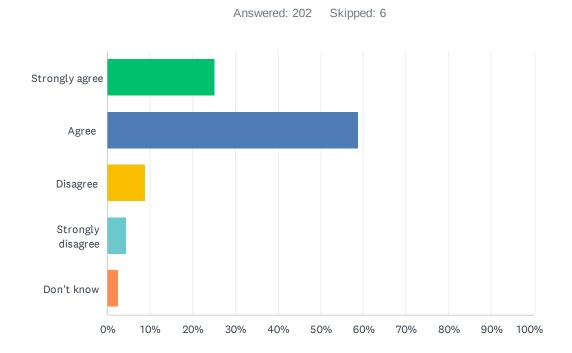
#### Q5 I'm demonstrating growth in numeracy.





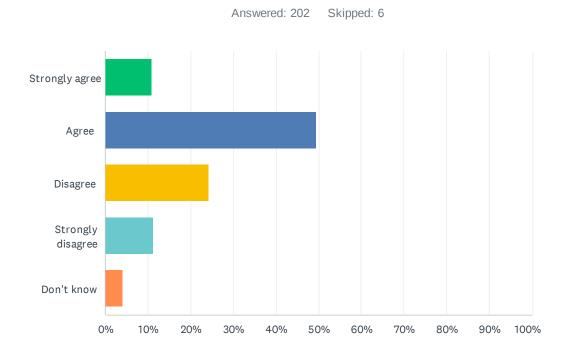
ANSWER CHOICES	RESPONSES	
Strongly agree	31.84%	64
Agree	49.75%	100
Disagree	12.94%	26
Strongly disagree	2.49%	5
Don't know	2.99%	6
TOTAL		201

## Q6 I have an understanding of First Nations, Métis and Inuit culture and history.



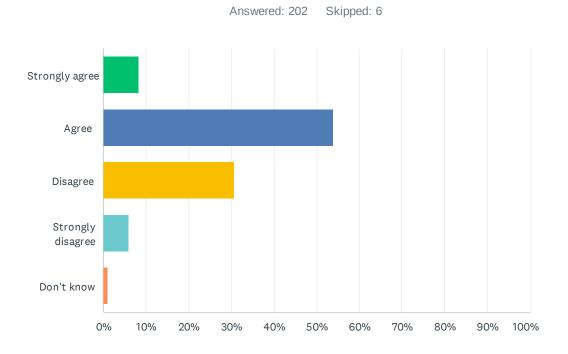
ANSWER CHOICES	RESPONSES	
Strongly agree	25.25%	51
Agree	58.91%	119
Disagree	8.91%	18
Strongly disagree	4.46%	9
Don't know	2.48%	5
TOTAL		202

### Q7 I'm learning the knowledge, skills and attitudes necessary to be successful in life.



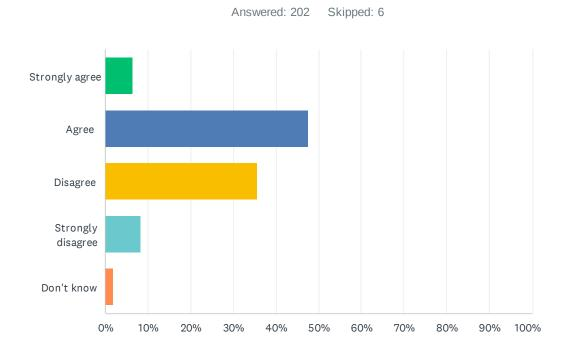
ANSWER CHOICES	RESPONSES	
Strongly agree	10.89%	22
Agree	49.50%	100
Disagree	24.26%	49
Strongly disagree	11.39%	23
Don't know	3.96%	8
TOTAL		202

#### Q8 I feel supported by my school as I prepare for life beyond high school.



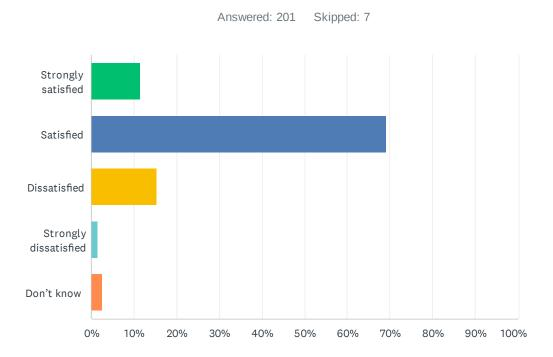
ANSWER CHOICES	RESPONSES	
Strongly agree	8.42%	17
Agree	53.96%	109
Disagree	30.69%	62
Strongly disagree	5.94%	12
Don't know	0.99%	2
TOTAL		202

#### Q9 I find my school work interesting and am engaged in my learning.



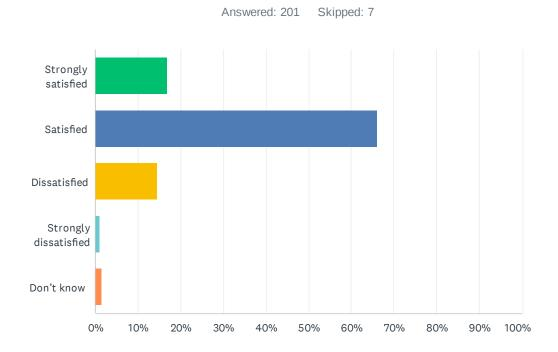
ANSWER CHOICES	RESPONSES	
Strongly agree	6.44%	13
Agree	47.52%	96
Disagree	35.64%	72
Strongly disagree	8.42%	17
Don't know	1.98%	4
TOTAL		202

## Q10 How satisfied are you with the quality of education you're receiving at your school?



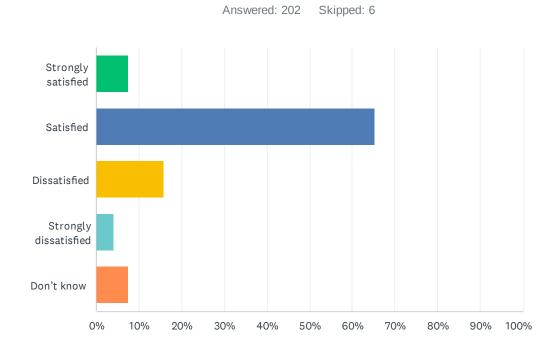
ANSWER CHOICES	RESPONSES	
Strongly satisfied	11.44%	23
Satisfied	69.15%	139
Dissatisfied	15.42%	31
Strongly dissatisfied	1.49%	3
Don't know	2.49%	5
TOTAL		201

#### Q11 How satisfied are you with the quality of teaching you're receiving?



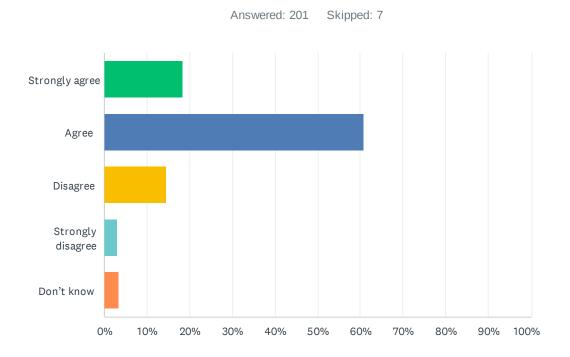
ANSWER CHOICES	RESPONSES	
Strongly satisfied	16.92%	34
Satisfied	66.17%	133
Dissatisfied	14.43%	29
Strongly dissatisfied	1.00%	2
Don't know	1.49%	3
TOTAL		201

#### Q12 How satisfied are you with the leadership at your school?



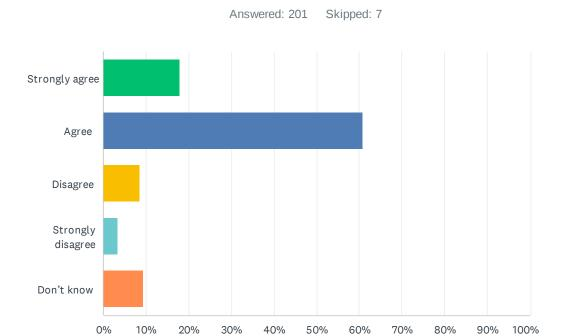
ANSWER CHOICES	RESPONSES	
Strongly satisfied	7.43%	15
Satisfied	65.35%	132
Dissatisfied	15.84%	32
Strongly dissatisfied	3.96%	8
Don't know	7.43%	15
TOTAL		202

## Q13 My school encourages students to be responsible, respectful and engaged citizens.



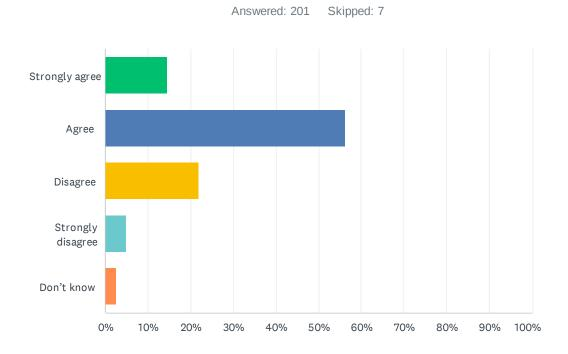
ANSWER CHOICES	RESPONSES	
Strongly agree	18.41%	37
Agree	60.70%	122
Disagree	14.43%	29
Strongly disagree	2.99%	6
Don't know	3.48%	7
TOTAL		201

#### Q14 The staff at my school care about me.



ANSWER CHOICES	RESPONSES	
Strongly agree	17.91%	36
Agree	60.70%	122
Disagree	8.46%	17
Strongly disagree	3.48%	7
Don't know	9.45%	19
TOTAL		201

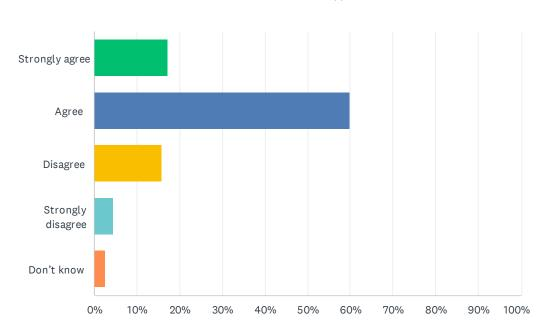
## Q15 My school expects students to behave responsibly, and if not, they're dealt with fairly.



ANSWER CHOICES	RESPONSES	
Strongly agree	14.43%	29
Agree	56.22%	113
Disagree	21.89%	44
Strongly disagree	4.98%	10
Don't know	2.49%	5
TOTAL		201

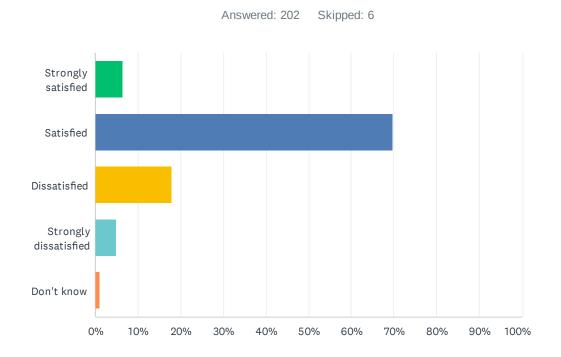
### Q16 My school is safe.





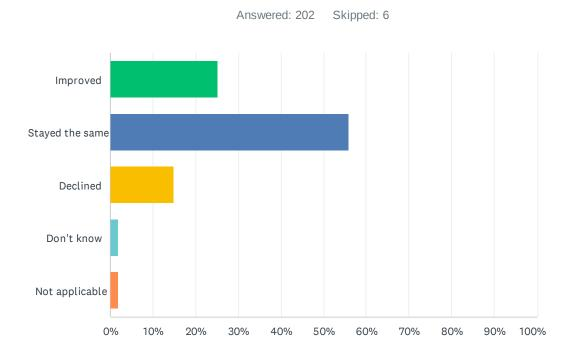
ANSWER CHOICES	RESPONSES	
Strongly agree	17.33%	35
Agree	59.90%	121
Disagree	15.84%	32
Strongly disagree	4.46%	9
Don't know	2.48%	5
TOTAL		202

## Q17 How satisfied are you with the resources available to support your learning?



ANSWER CHOICES	RESPONSES	
Strongly satisfied	6.44%	13
Satisfied	69.80%	141
Dissatisfied	17.82%	36
Strongly dissatisfied	4.95%	10
Don't know	0.99%	2
TOTAL		202

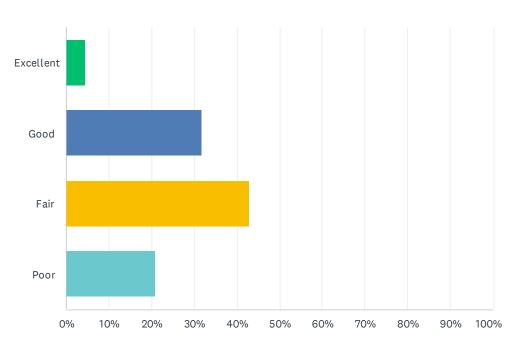
## Q18 In your opinion, has the quality of education you've experienced improved, stayed the same or declined in the past three years?



ANSWER CHOICES	RESPONSES	
Improved	25.25%	51
Stayed the same	55.94%	113
Declined	14.85%	30
Don't know	1.98%	4
Not applicable	1.98%	4
TOTAL		202

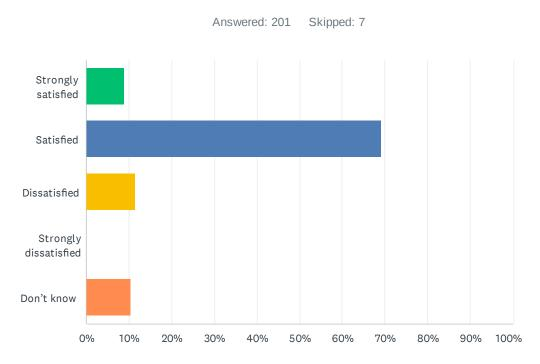
### Q19 How do you rate the physical condition of your school?





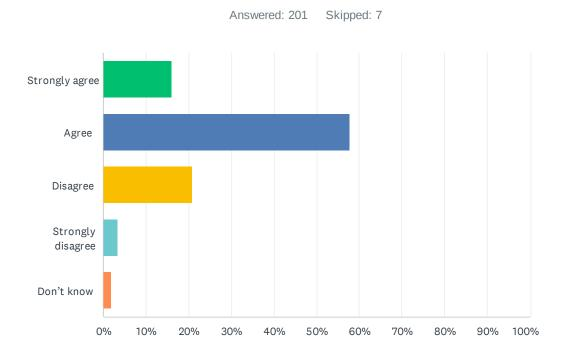
ANSWER CHOICES	RESPONSES	
Excellent	4.48%	9
Good	31.84%	64
Fair	42.79%	86
Poor	20.90%	42
TOTAL		201

Q20 How satisfied are you with the opportunities provided for your parents and caregivers to be involved in your education? Refer to the EIPS Parent Engagement overview for examples of involvement and engagement opportunities that help support student success.



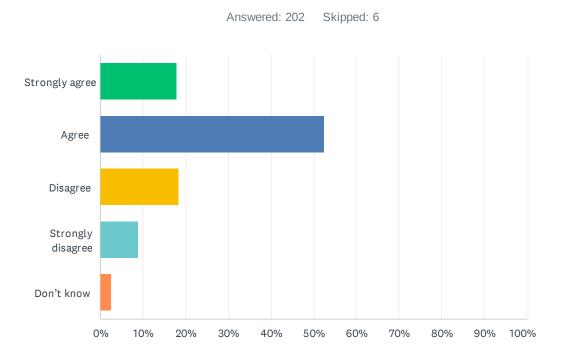
ANSWER CHOICES	RESPONSES	
Strongly satisfied	8.96%	18
Satisfied	69.15%	139
Dissatisfied	11.44%	23
Strongly dissatisfied	0.00%	0
Don't know	10.45%	21
TOTAL		201

## Q21 Teachers keep me informed about my progress and achievement in my courses.



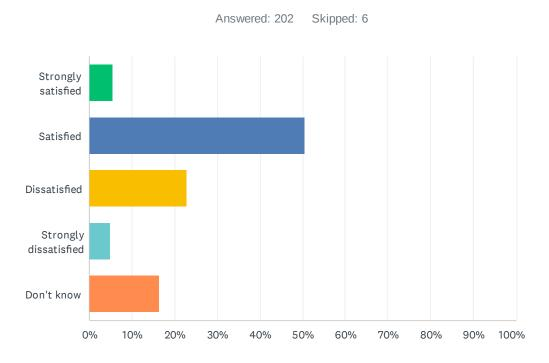
ANSWER CHOICES	RESPONSES	
Strongly agree	15.92%	32
Agree	57.71%	116
Disagree	20.90%	42
Strongly disagree	3.48%	7
Don't know	1.99%	4
TOTAL		201

## Q22 I can openly and honestly communicate with teachers, staff and students at my school.



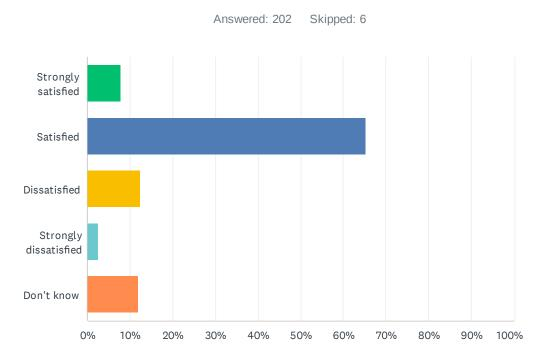
ANSWER CHOICES	RESPONSES	
Strongly agree	17.82%	36
Agree	52.48%	106
Disagree	18.32%	37
Strongly disagree	8.91%	18
Don't know	2.48%	5
TOTAL		202

# Q23 How satisfied are you with the Division's commitment to engaging stakeholders—including students—about matters that affect decision-making and public education?



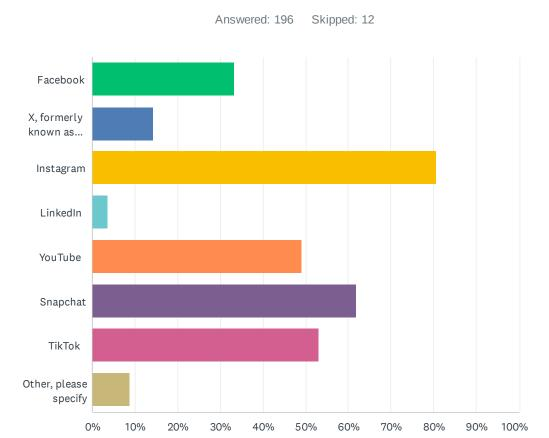
ANSWER CHOICES	RESPONSES
Strongly satisfied	5.45%
Satisfied	50.50% 102
Dissatisfied	22.77% 46
Strongly dissatisfied	4.95%
Don't know	16.34% 33
TOTAL	202

## Q24 How satisfied are you with the Division's commitment to advocating for public education?



ANSWER CHOICES	RESPONSES	
Strongly satisfied	7.92%	16
Satisfied	65.35%	132
Dissatisfied	12.38%	25
Strongly dissatisfied	2.48%	5
Don't know	11.88%	24
TOTAL		202

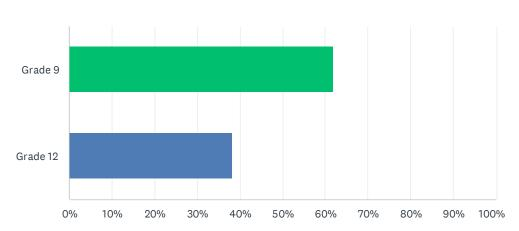
## Q25 The Division and schools often share news and information on social media. Which of the following social media platforms do you use? Check all that apply.



ANSWER CHOICES	RESPONSES	
Facebook	33.16%	65
X, formerly known as Twitter	14.29%	28
Instagram	80.61%	158
LinkedIn	3.57%	7
YouTube	48.98%	96
Snapchat	61.73%	121
TikTok	53.06%	104
Other, please specify	8.67%	17
Total Respondents: 196		

### Q26 What grade are you currently in?





ANSWER CHOICES	RESPONSES	
Grade 9	61.76%	126
Grade 12	38.24%	78
TOTAL		204